

Manhole Products

54" Type 270 Flow Control Structure City of Seattle Standard Plan

Grade Adjustment Rings Available

2", 3", 4", 6"

Hole or Knock Out Dimensions

- Maximum hole size is 42 inches
- 8 inches of minimum distance between holes
- 2 inch diameter lifting holes provided
- Cored, cast-in and custom block-out/knock-outs available
- KO's available for 2', 3', 4', or 5' sections

Conformity Standards

- ASTM C478 Manhole
- ASTM C443 rubber gasket joint
- ASTM D4101 & 232A/B polypropylene steps and ladders

Options Available

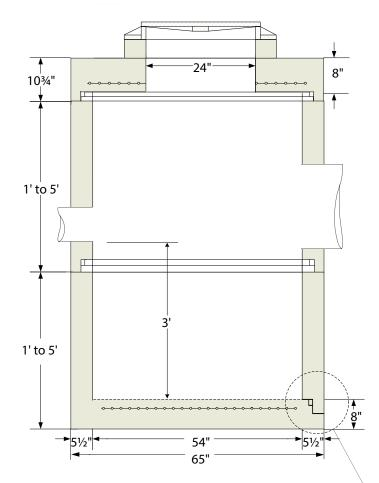
- 3 foot sump minimum
- Specialized coatings
- Custom hatches
- Kor-N-Seal boots
- Cored holes
- 1' thru 10' Polypropylene ladders

Section Specifications

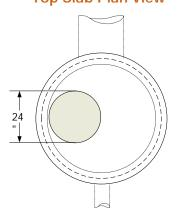
Height	Section	Base
12"	1,056 LBS	2,739 LBS
24"	2,138 LBS	3,821 LBS
36"	3,221 LBS	4,904 LBS
48"	4,305 LBS	5,988 LBS
60"	5,388 LBS	7,071 LBS
72"	6,254 LBS	7,937 LBS

Base Slab Flat Top

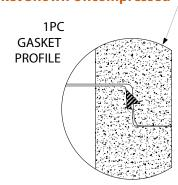
2,145 LBS 2,114 LBS



Top Slab Plan View



Gasket Shown Uncompressed



www.shopeconcrete.com

1-800-422-7560 [TOLL FREE]



Note: Drawings not to scale



(253) 848-1551 Fax Line 1 (253) 845-0292 Fax Line 2 (253) 864-6172



